# **Technical Specifications**

### **Typical Connection Diagram**

The SSR driver output is allocated to SP1 and wired to switch the load (heater) using an SSR.

F1 Fuse: Time lag type to IEC127. CSA/UL rating

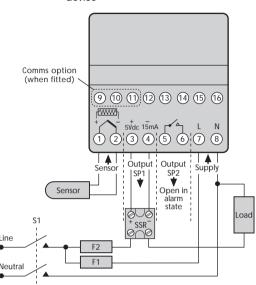
1A 250Vac

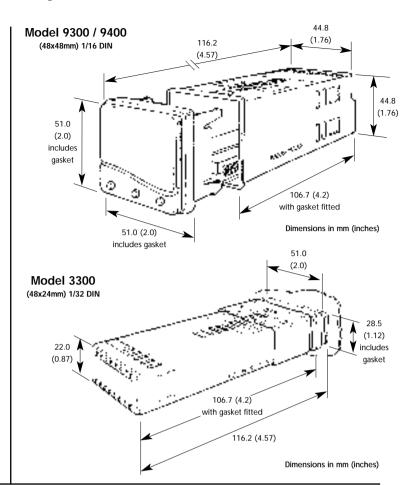
F2 Fuse: High Rupture Capacity (HRC) suitable for

maximum rated load current

\$1 Switch: IEC/CSA/UL approved disconnecting

device





# Ordering information codes 3300, 9300 & 9400

		Code
Model	48 x 24 mm 48 x 48 mm 48 x 48 mm dual display	33 93 94
Outputs Reversible	2A SSd / relay 2A relay / 1A relay SSd / SSd	00 11 22
Unused		00
Comms	None fitted RS232 fitted RS485 fitted	0 2 4
Supply	100-240V AC 12-24V AC/DC	0
Custom code Please refer to CAL for details	Standard code	0

Ordering example 1 Model 3300 48x24mm,

Ordering example 2 Model 9400 48x48mm dual display, SSd/relay, RS485, 12-24V relay/relay, RS232, 100-240 VAC

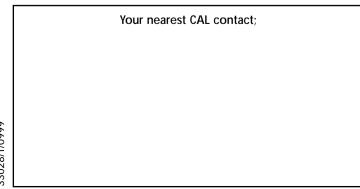
33	00 00	4	3	0
----	-------	---	---	---

94	11	00	2	0	0

#### Codes for additional software and hardware

CALCOMMS charting & logging software		01	ХХ	3	0	0
CALCOMMS CD Rom demo-disk	0	0	0	1	2	4
Communications board RS232	3C	00	00	2	0	0
Communications board RS485	3C	00	00	4	0	0
RS232 to RS485 converter	3C	24	00	0	0	0

Models 3311, 9311, 9400, 9411 and 9422 are not currently available in low voltage 12-24V option.






### **CAL Controls Ltd**

Bury Mead Road, Hitchin, Herts, SG5 1RT. UK
Tel: + 44 (0)1462-436161 Fax: + 44 (0)1462-451801 email: sales@cal-controls.co.uk http://www.cal-controls.com

### **CAL Controls Inc**

1580 S. Milwaukee Avenue, Libertyville, IL 60048. USA Tel: (847) 680-7080 Fax: (847) 816-6852 email: sales@cal-controls.com http://www.cal-controls.com



The CAL range of **Temperature Controllers** 









# The range of Autotuning P.I.D. Temperature Controllers with RS232/485 Communications and Charting & Logging Software

# CAL the pioneer of temperature control

CAL is a dynamic modern company and was the first to develop the 48x48mm (<sup>1</sup>/<sub>16</sub><sup>™</sup>DIN) analogue controller in 1976, the first digital controller in 1986, and the first 24x48mm (<sup>1</sup>/<sub>32</sub><sup>ND</sup>DIN) digital controller in 1992. CAL prides itself on technical competence, customer support and long-term supply of its range of controllers.



## CAL's temperature controllers

These controllers are designed for ease of use, low-cost and reliability in demanding applications. They are already widely used in many industrial applications such as plastics, packaging, drying, ovens & furnaces and laboratory & scientific equipment.

CAL's auto-tune makes P.I.D. control simple, just a few button presses will start the controller's self-tune which automatically selects the optimum P.I.D. values. Also CAL's unique dAC function is designed to minimise the overshoot problem associated with conventional P.I.D. control.

port

#### **Functionality**

- Easy-to-use Auto-tune program
- Simple menu-driven programming
- Full P.I.D. operation
- Single ramp/soak (dwell) program
- Heat-cool operation
- IP66 protection
- CE compliant



### **Inputs and Outputs**


- Thermocouple, PT100 (RTD) & mV
- Two outputs, SSR driver or Relay
- 5-alarm modes, full scale, deviation & band
- RS232 or RS485 (retrofittable)
- MODBUS RTU protocol

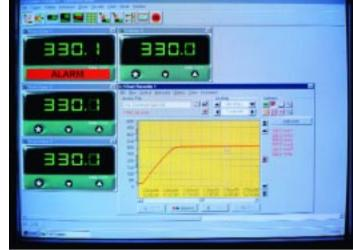
temperature controllers by RS485 (RS232 is for one controller only) into a standard or industrial PC. This allows the user to program all functions of the controller and to data-log the recorded temperature. Unlike

CALCOMMS™ charting and Logging software is incredibly easy to use. It is designed to connect up to 128

complicated SCADA software, CALCOMMS™ is a mini-SCADA package that does not need specialist knowledge or training.

CALCOMMS™ unique and easy-to-use





### Chart-recorder and Data-logging software

- Log up to 128 controllers
- Windows compatible NT or 95

Easy to set-up

# FREE demo-disk CD demo of CALCOMMS® charting & logging

### CALCOMMS™ uses

- Easy configuration tool for controllers
- Data-logger for archiving process data
- Chart-recorder for viewing trend information
- On-screen display of temperature
- Software 'on-screen' alarms
- Cloning of controller settings to save time
- Save and re-use applications for multiple controllers
- Remote set-point adjustment

# **Technical Specifications**

Type B,E,J,K,L,N,R,S,T Standards: IPTS/68/DIN 43710 CJC rejection 20:1 (0.05°/°C) typical

Resistance Temperature Detector - (RTD) RTD/Pt100

DIN 43760 (100 $\Omega$  0°C/138.5 $\Omega$  100°C Pt) Standards: **Rulb current** 0.2mA maximum

100Ω maximum

RS 485 multidrop

connection from PC

to controllers

Linear process inputs

2nd relay (option)

External resistance

0 to 50mV (0 to 20mV, 4 to 20mV) mV range:

Applicable to all inputs (SM sensor maximum Calibration accuracy: ±0.25%SM ±1°C

Sampling frequency: input 10Hz, CJC 2 sec Negligible effect up to 140dB, 240V, 50-60Hz Common mode rejection

60dB, 50-60Hz Series mode rejection: Temperature coefficient 150ppm/°C SM

Reference conditions: 22°C ±2°C, rated voltage after 15 minutes settling time

Output devices (Maximum 2 outputs)

Solid state relay driver: to switch a remote SSR 5Vdc +0/-15% 15mA non-isolated Miniature power relay: Form A/SPST contacts (AgCdO) 2A/250 VAC resistive load

Form A/SPST contacts (AqCdO) 1A/250 VAC

Displays:

Main, 4 digits high brightness green LED, 10mm high Lower (9400 only), 4 digits high brightness orange LED, 9mm high

LED output indicators - flashing SP1 square green, SP2 round red

Max 80% up to 2000m Categories II and III Degree II NFMA 4X IP66 EN50081-1, FCC Rules 15 subpart J Class A EN50082-2 EMC immunity

Mouldings Flame retardant polycarbonate

Dimensions

Ambient:

Models 9300/9400 - 51.0 x 51.0mm (includes gasket) Model 3300 - 51.0 x 28.5 (includes gasket) All models - 106.7mm (with gasket fitted) Models 9300/9400 - 44 8 x 44 8mm

All models - 116.2mm

3300-110q; 9300-120q; 9400-130q.

# Ideal for:

Recording temperature information for statistical process requirements, quality control or health and safety purposes.

## **Applications:**

Food industry, Dairy industry, Ovens, Furnaces, Kilns, Plastics machines, Laboratory and Scientific equipment, Bottling and beverage production and many other manufacturing industries.

Please ask for the applications guide for installing communicating controllers. CAL's technical manuals are available in French, German, Spanish, Italian and English, both in printed and Acrobat .pdf formats.



(<sup>1</sup>/<sub>16</sub><sup>™</sup> DIN)



#### 3 full travel elastomeric buttons Keypad **Environmenta** UL 873, EN 61010, CSA 22.2 No. 1010.1-92 Safety: Humidity Altitude Pollution: Protection: **FMC** emission

0-50°C

Front facia

Sleeve length Instrument Body Model 3300 - 44.8 x 22.0mm

Overall length

Visit our website for - pdf technical manuals, application notes, CALCOMMS demo and much more